


5160



NOTES

- Dimensions: 59 3/4" x 31 3/4" x 25 1/2" with flange Shipping Weight: 115 lbs. Certifications: ANSI Z124.2; NAHB
- Installation instructions included.



60" One Seat Shower Pan

High Gloss Gelcoat Finish

FEATURES

• 5160 Ingram

59 3/4" x 31 3/4" x 25 1/2" (nominal outside)

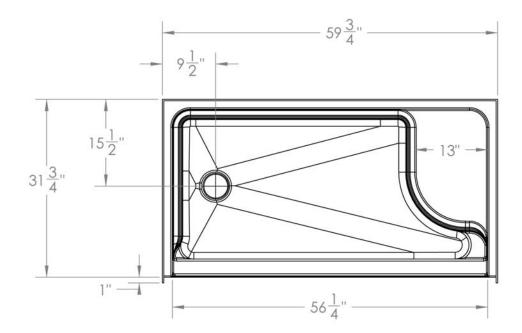
- One piece construction
- One seats
- Slip resistant floor

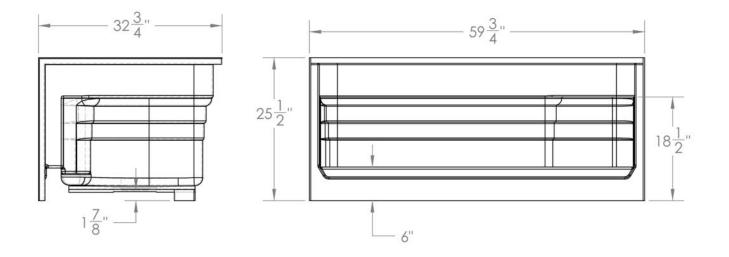
The unit is made of sanitary grade high gloss polyester gelcoat with reinforced composite matrix.





5160





IMPORTANT: Roughing-in dimensions may vary 1/2" and are subject to change or cancellation without prior notice. No responsibility is assumed for use of superseded or voided leaflets.

